

Central Region February 8, 2018

Host: Laurie Stern: Transition Director

Number: 1-855-244-8681

Code: 94223328

Eckerd.org/ProjectBridge



Central Florida Data Packet February 8, 2018

- Performance Outputs
- Performance Outcomes
- Census Summary
- YTD Census Summary
- YTD Discharge Analysis
- Timeliness of Admission
- Assessments

- Vocational Certifications
- Employment
- Education Enrollment
- GED Attainment
- Caseload
- Mentoring, 16-21
- Mentoring, 11-15
- Staff Vacancies
- Partner Staff Vacancies



Performance Outcomes July 1, 2017 – February 5, 2018

	Output Measure	Numerator /	/ Denominator	Performance	Minimum Standard	Goal Achieved?
1	If referral is made while in residential commitment facility, youths shall be admitted to the program, with services beginning in four (4) business days.	127	131	96.95%	95.00%	YES
2	Youths referred for services shall be admitted to the program, and have service begin within five (5) business days, if the referral was made after the youth's release from commitment.	95	95	100.00%	95.00%	YES
3	Youths referred to receive vocational certification, complete the class and are certified. HBI	29	29	100.00%	85.00%	YES
4	Youths referred to receive vocational certification, complete the class and are certified. Eckerd Kids Workforce	49	49	100.00%	85.00%	YES
_	Youths admitted for services, shall successfully complete the goals that were identified in the Service Plan.	135	160	86.54%	85.00%	YES
5	(Blue: Successful vs. All Discharges) (Green: Successful vs. Non-Successful)	160	182	89.01%	85.00%	YES
6	Youths successfully completing the program, shall be matched with a Pro-Social Supportive Adult. (Blue: Matched/ Successful)	99	109	90.83%	80.00%	YES



Performance Outcomes July 1, 2017 – February 5, 2018

	Outcome Measure	Numerator /	/ Denominator	Performance	Minimum Standard	Goal Achieved?
1	Youth receiving services shall not be arrested for a new violation, and subsequently, adjudicated during services.	247	247	100.00%	75.00%	YES
2	Youth receiving services shall not be arrested for a new violation, and subsequently, adjudicated one (1) year after release from the program.	139	165	84.24%	85.00%	No
3	Youth completing vocational certification classes will be matched with employment.	78	78	100.00%	80.00%	YES
4	Youth receiving GED preparation classes will obtain a GED.	2	2	100.00%	80.00%	YES



Census Summary July 1, 2017 – February 5, 2018

Circuit	Contract Census	Admissions	Discharges	Beginning Census	Ending Census
06 (Pasco, Pinellas)	21	55	59	21	22
09 (Orange, Osceola)	40	97	92	31	39
10 (Polk, Hardee, Highlands)	23	61	62	25	23
12 (Manatee, Palmetto, Sarasota)	18	50	48	17	18
13 (Hillsborough)	22	46	46	16	15
18 (Brevard)	13	40	34	9	15
TOTAL	137	349	341	119	132



YTD Census Summary July 1, 2017 – February 5, 2018

	Circuit	Contract Census	Admissions	Discharges	Total Served (Unduplicated)
1	06 (Pasco, Pinellas)	21	55	59	73
2	09 (Orange, Osceola)	40	97	92	120
3	10 (Polk, Hardee, Highlands)	23	61	62	82
4	12 (Manatee, Palmetto, Sarasota)	18	50	48	66
5	13 (Hillsborough)	22	46	46	60
6	18 (Brevard)	13	40	34	47
7	TOTAL	137	349	341	448



YTD Discharge Analysis July 1, 2017 – February 5, 2018

			Administrative Discharges			Early Termination		Full-Term Discharge			
	Circuit	Inactive Status (MH-SA- Medical- Detention- Jail-Travel)	Moved Out of Jurisdiction	Program Terminated, Inappropriate Placement, or Referral Withdrawn	Program Terminated- Inappropriate Placement- Referral Withdrawn by JPO	Unable to Locate for Intake- Refused Services	Jurisdiction Lost	Terminated- Court Order	Non- Completion, Referred Back to Court/DJJ	Program Successfully Completed	TOTALS
1	6 (Pasco)	5	0	0	12	10	0	0	0	32	59
2	9 (Osceola)	5	0	0	26	26	0	0	0	33	90
3	10 (Polk)	6	0	1	10	19	0	0	0	26	62
4	12 (Manatee)	3	0	0	14	7	0	0	0	24	48
11 5	13 (Hillsborough)	1	0	0	10	4	0	0	0	31	46
6	18 (Brevard)	2	0	0	10	8	0	0	0	14	34
7	TOTAL	22	0	1	82	74	0	0	0	160	339



Timeliness of Admission July 1, 2017 – February 5, 2018

	Circuit	Number of Intakes	Number of Timely Intakes	Percentage of Timely Intakes
1	6 (Pasco, Pinellas)	28	27	96.43%
2	9 (Orange, Osceola)	57	57	100.00%
3	10 (Hardee, Highlands, Polk)	36	33	91.67%
4	12 (DeSoto, Manatee, Sarasota)	32	32	100.00%
5	13 (Hillsborough)	19	17	89.47%
6	18 (Brevard, Seminole)	22	22	100.00%
7	TOTAL	194	188	96.91%



Timeliness of Assessments July 1, 2017 – February 5, 2018

	Circuit	Number of Assessments	Number of Timely Assessments	Percentage of Timely Assessments
1	6 (Pasco, Pinellas)	72	70	97.22%
2	9 (Orange, Osceola)	70	70	100.00%
3	10 (Hardee, Highlands, Polk)	76	74	97.37%
5	12 (DeSoto, Manatee, Sarasota)	74	74	100.00%
5	13 (Hillsborough)	54	52	96.30%
6	18 (Brevard, Seminole)	44	44	90.63%
7	TOTAL	390	384	98.46%



Vocational Certifications July 1, 2017 – February 5, 2018

	Circuit	Partner	Currently Enrolled in Vocational- Employability Skills Training	Vocational		Total YTD Vocational Certificate Training (Successfully Discharged)	Success Rate
1	6 (Pasco)	НВІ	17	21	19	19	100.00%
2	9 (Orange)	НВІ	23	13	10	10	100.00%
3	10 (Polk)	Eckerd Kids Workforce	5	7	8	8	100.00%
4	12 (Manatee)	Eckerd Kids Workforce	11	25	20	20	100.00%
5	13 (Hillsborough)	Eckerd Kids Workforce	8	21	17	17	100.00%
6	18 (Brevard)	Eckerd Kids Workforce	9	7	4	4	100.00%
7	TOTAL		73	94	78	78	100.00%

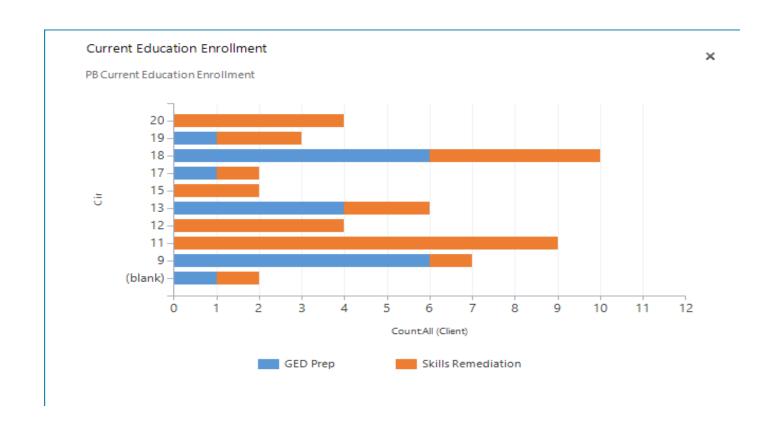


Employment July 1, 2017 – February 5, 2018

			,	All Youth Served	ı	Successful Discharge		es
	Circuit	Partner	Vocational Certificates Issued	Employed Youth Since 01/23/18 NEW	All Youth Matched With Employment	Certified Youth	Certified Youth Matched With Employment	Success Rate
1	6 (Pasco)	НВІ	21	2	30	19	19	100.00%
2	9 (Orange)	НВІ	13	0	15	10	9	90.00%
3	10 (Polk)	Eckerd Kids Workforce	7	0	10	8	8	100.00%
4	12 (Sarasota)	Eckerd Kids Workforce	25	1	32	20	20	100.00%
5	13 (Hillsborough)	Eckerd Kids Workforce	21	1	27	17	16	94.12%
6	18 (Brevard)	Eckerd Kids Workforce	7	0	13	4	4	100.00%
7	TOTAL		94	4	127	78	76	97.44%

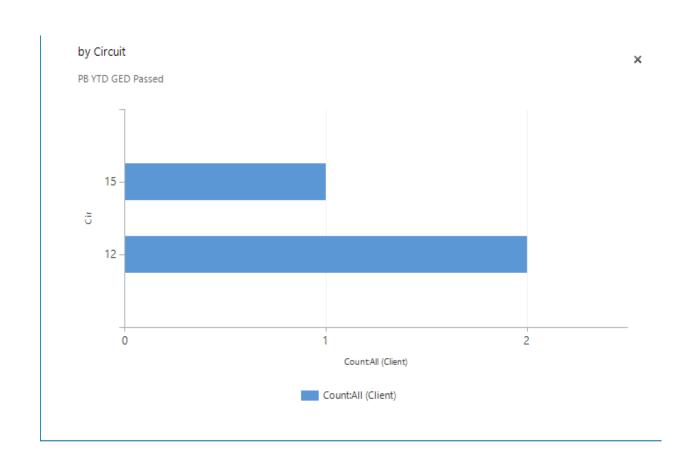


Education Enrollment July 1, 2017 – February 5, 2018



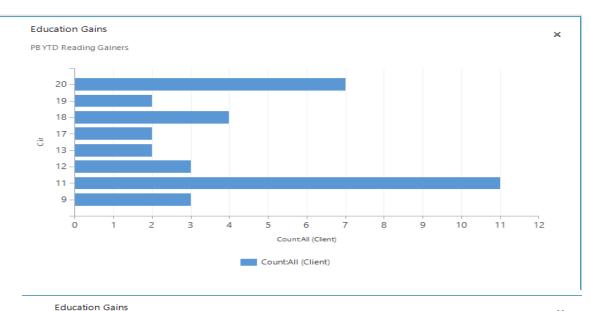


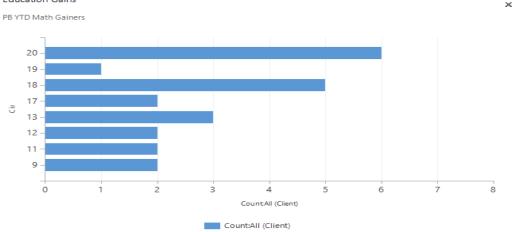
GED Attainment July 1, 2017 – February 5, 2018





Reading and Math Gains







Caseload As of February 5, 2018

	Circuit	Transition Coordinator	Community Caseload
1	6 (Pinellas/ Pasco)	Mouzon, Marvin Alysia Smith Curtis Campogni	16 6 2
2	9 (Orange/ Osceola)	Hand, Derrell	12
2	9 (Orange)	Hood, Megan	12
	9 (Orange)	Whitsel, Zachery Axson, James	12 2
3	10 (Polk/ Hardee/ Highlands)	Hunt, Lawrence	16
	10 (Polk)	James Axson	8
4	12 (Manatee/ Sarasota/ Desoto)	Sanchez, Nicole	19
5	13 (Hillsborough)	Carlo Malolos Alysia Smith	10 5
6	18 (Brevard)	Eubanks, Marileen	16
		TOTAL	132

15



Mentoring 16 to 21 Year Olds February 5, 2018

Circuit	Total Youth	Youth Matched	Percentage
6	18	4	20.00%
9	34	14	38.89%
10	14	8	57.14%
12	12	11	91.67%
13	13	9	96.23%
18	15	7	46.67%
Total	106	53	46.07%



Mentoring 11 to 15 Year Olds February 5, 2018

Circuit	Total Youth	Youth Matched	Percentage
6	2	2	100.00%
9	0	0	00.00%
10	8	7	87.50%
12	6	6	100.00%
13	2	2	100.00%
18	0	0	0%
Total	18	17	94.44%



Staff Vacancies, February 5, 2018

	Budgeted Position	Circuits	Name	Date of Hire	Date of Vacancy	# of Days Vacant	Status	Comments
1	Transition Director	Central	Laurie Stern	8/1/2013		0	1.00	
2	Program Manager	9,10,18	Melvin Guzman	12/14/2015		0	1.00	
3	Area Manager	6,,13	Curtis Campogni	11/03/2013		0	1.00	
4	Transition Coordinator	9 (Orange, Osceola)	Bernadine West	5/29/2014		0	1.00	
5	Transition Coordinator	6 (Pasco, Pinellas)	Amanda Jacobson	07/10/2015		0	1.00	
6	Transition Coordinator	6 (Pasco, Pinellas)	Marvin Mouzon	8/1/2013		0	1.00	
7	Transition Coordinator	10 (Hardee, Highlands, Polk)	Lawrence Hunt	11/1/2013		0	1.00	
8	Transition Coordinator	12 (DeSoto, Manatee, Sarasota)	Nicole Sanchez	8/22/2016		0	1.00	
9	Transition Coordinator	13 (Hillsborough)	Alysia Smith	3/14/2014		0	1.00	
10	Transportation Worker	13 (Hillsborough)	Tabitha Shannon	2/28/2017		0	1.00	
11	Transition Coordinator	13 (Hillsborough)	Marileen Eubanks	8/1/2014		0	1.00	
	Transition Coordinator	9 (Orange, Osceola)	Derrell Hand	01/29/2015		0	1.00	
12	Transportation Worker	9 (Orange, Osceola)	Sheena Hernandez	5/1/20116		0	1.00	
13	Transportation Worker	12 (DeSoto, Manatee, Sarasota)	Shawn Marsh	03/10/2015		0	1.00	
14	Transportation Worker	6 (Pasco, Pinellas)	Matthew Hilaire	11/14/2017		0	1.00	
15	Transportation Worker	10 (Hardee, Highlands, Polk)	Shelby Nam	5/2/2017		0	1.00	
16	Transportation Worker	18 (Brevard, Seminole)	Chelsea Brown	7/24/2017		0	1.00	
17	Administrative Coordinator	ALL	Emily McCrea	1/24/2018		0	1.00	



Staff Vacancies, February 5, 2018

	Budgeted Position	Circuits	Name	Date of Hire	Date of Vacancy	# of Days Vacant	Status	Comments30
1	Eckerd Kids Program Manager	10 (Hardee, Highlands, Polk)	Arlis Roberts	8/1/2015		0	0.50	
2	HBI Program Manager	6 (Pasco, Pinellas), 9 (Orange, Osceola)	Howard Smith	3/20/2017		0	1.00	
3	HBI Quality Coordinator	6 and 9	Brittany Kelling	3/12/2014		0	0.50	
4	HBI Career Services Coordinator	6 (Pasco, Pinellas)			1/31/2018	0	1.00	
5	HBI Career Services Coordinator	9 (Orange, Osceola)	Crystal Dennis	11/30/2015		0	1.00	
6	HBI Vocational Trainer	9 (Orange , Osceola)	Michael Cleveland			0	1.00	
7	Eckerd Kids Workforce Career Services Coordinator	10 (Hardee, Highlands, Polk)	James Axson	6/1/2016		0	1.00	
8	Eckerd Kids Workforce Career Services Coordinator	12 (DeSoto, Manatee, Sarasota)	Hope Cross	4/7/2014		0	1.00	
9	Eckerd Kids Workforce Career Services Coordinator	13 (Hillsborough)	Thaddeus Jenkins	3/24/2014		0	1.00	
10	ECKERD Kids GED Instructor	18 (Brevard, Seminole)	Marilyn Richardson-Pryor	3/6/2017		0	0.50	
11	ECKERD Kids GED Instructor & Education Coordinator	9 (Orange, Osceola)	Patrick Byerly	3/21/2014		0	1.00	
12	ECKERD Kids GED Instructor	10 (Hardee, Highlands, Polk)	Leanne Sullivan	10/10/2016		0	1.00	
13	ECKERD Kids GED Instructor	13 (Hillsborough)	Victoria Seavey	12/21/2015		0	0.50	
14	ECKERD Kids GED Instructor	12 (DeSoto, Manatee, Sarasota)	Christophe Johnson	3/21/2014		0	0.50	