

South Region October 13, 2016

Conference Line: (855) 244-8681 Participant Pin: 74443241#

Host: Claudia Laos, Transition Director

South Florida Data Packet

for August 18, 2016

- <u>Performance Outputs</u>
- <u>Performance Outcomes</u>
- <u>Census Summary</u>
- <u>YTD Census Summary</u>
- <u>Census Trends</u>
- <u>YTD Discharge Analysis</u>
- <u>Timeliness of Admission</u>
- <u>Assessments</u>

- <u>Vocational Certifications</u>
- <u>Employment</u>
- <u>GED Certifications</u>
- <u>Skills Remediation</u>
- <u>Caseload</u>
- <u>Mentoring</u>, 16-21
- <u>Mentoring, 11-15</u>
- Staff Vacancies
- Partner Staff Vacancies

Performance Outputs July 1, 2016 – October 10, 2016

-		Output Measure	Numerator /	/ Denominator	Performance	Minimum Standard	Goal Achieved?	-
	1	If referral is made while in resid <mark>e</mark> ntial commitment facility, youths shall be admitted to the program, with services beginning in four (4) business days.	65	67	97.01%	95.00%	YES	
	2	Youths referred for services shall be admitted to the program, and have service begin within five (5) business days, if the ref <mark>e</mark> rral was made after the youth's release fr <mark>om</mark> commitment.	34	34	100.00%	95.00%	YES	
		Youths referred to receive vocational certification, complete the class and are	18	18	100.00%	85.00%	YES	
		certified. HBI						
	4	Youths referred to receive vocational certification, complete the class and are certified. H&M	24	24	100.00%	85.00%	YES	
	ત્રી	Youths admitted for services, shall successfully complete the goals that were identified in the Service Plan. (Blue: Successful vs. All Discharges)	<u>1 öf</u>	90	82.22%	85.00%	NO	
		(Red: Successful vs. Non-Successful)			100.0078	00.0075		
	6	Youths successfully completing the program, shall be matched with a Pro-Social Supportive Adult.	45	52	86.54%	80.00%	YES	

Performance Outcomes July 1, 2016 – October 10, 2016

-		Outcome Measure	Numerator /	/ Denominator	Performance	Minimum Standard	Goal Achieved?	1
	1	Youth receiving services shall not be arrested for a new violation, and subsequently, adjudicated during services.	94	94	100.00%	75.00%	YES	
	2	Youth receiving services shall not be arrested for a new violation, and subsequently, adjudicated one (1) year after release from the program.	57	67	85.07%	85.00%	YES	
		Youth completing vocational certification classes will be matched with employment.	51	51	100.00%	80.00%	YES	
	4	Youth completing vocational certification classes will be matched with employment. (From October 10, 2015 to October 10, 2016)	201	201	100.00%	80.00%	YES	
	5	Youth receiving GED preparation classes will obtain a GED.	2	4	50.00%	80.00%	NO	

Census Summary

October 1, 2016 - October 31, 2016

			(Census				Projec	ctions
	Circuit	Beginning Census	Admissions	Discharges	Ending Census	Contract Census	Circuit	Projected Intakes (Within 30 Days)	Projected Discharges (Within 30 Days)
1	11 (Miami-Dade)	34	-(2	34	28	11 (Miami-Dade)	8	8
2	15 (Palm Beach)	18		0	20	19	15 (Palm Beach)	8	6
3	16 (Monroe)	0	0	0	0	0	16 (Monroe)	2	0
4	17 (Broward)	29	3	4	28	37	17 (Broward)	6	11
5	19 (Indian River, Martin, Okeechobee, St. Lucie))gira	am	Of	18	17	19 (Indian River, Martin, Okeechobee, St. Lucie)	17	3
6	20 (Charlotte, Collier, Glades, Hendry, Lee)	22	4	2	28	24	20 (Charlotte, Collier, Glades, Hendry, Lee)	13	7
7	TOTAL	117	10	9	128	127	TOTAL	54	35 10/13/20 16

YTD Census Summary July 1, 2015 to October 31, 2016

		Circuit	Contract Census	Admissions	Discharges	Total Served (Unduplicated)
	1	<mark>11</mark> (Miami-Dade)	28	39	39	40
	2	15 (Palm Beach)	19	9 19	20	25
	3	16 (Monroe)	0	0	0	0
-	4	17 (Broward)	37	39	31	32
	5	19 (Indian River, Martin, Okeechobee, St. Lucie)	$\int f^{17}$	20	20	25
4	6	20 (Charlotte, Collier, Glades, Hendry, Lee)	24	25	19	21
	7	TOTAL	127	142	129	143

YTD Discharge Analysis

July 1, 2015 to October 10, 2016

_				Adminis	strative Dis	charges		Early Ter	mination	Full-Term	Discharge		
		Circuit	Inactive Status (MH- SA-Medical- Detention- Jail-Travel)	Moved Out of Jurisdiction	Program Terminated- Inappropriat e Placement- Referral Withdrawn	Program Terminated- Inappropriat e Placement- Referral **NEW** Withdrawn by JPO	Unable to Locate for Intake- Refused Services	Jurisdiction Lost	Terminated- Court Order	Non- Completion, Referred Back to Court/DJJ	Program Successfully Completed	TOTALS	
	1	11 (Miami-Dade)	2	0	0	7	5	ο	ο	0	26	40	
	2	15 (Palm Beach)	4	1	0	2	5	0	0	0	13	25	
	3	16 (Monroe)	0	0	0	0	0	0	0	0	0	o	
	4	17 (Broward)	5	0	0	7	8	0	0	0	12	32	
	5	19 (Okeechobee)	σr	ุ่งท	1 ° (3	6	0	0	0	12	25	
	6	20 (Collier)	01	1	0	4	4	0	0	0	11	21	
	7	TOTAL	16	2	0	23	28	0	0	0	74	143	

Timeliness of Admission

September 27, 2016 to October 10, 2016

-		Circuit	Number of Intakes	Number of Timely Intakes	Percentage of Timely Intakes
	1	11 (Miami-Dade)	5	D 5	100.00%
2	2	15 (Palm Beach)	I I	K_{H}	100.00%
	3	16 (Monroe)		0	N/A
	4	17 (Broward)	6	6	100.00%
	5	19 (Indian River, Martin, Okeechobee, St. Lucie)	2	2	100.00%
	2	20 (Charlotte, Collier, Glades, Hendry, Lee)	5	5	100.00%
	7	TOTAL	19	19	100.00%

Timeliness of Assessments

September 27, 2016 to October 10, 2016

-		Circuit	Number of Assessments	Number of Timely Assessments	Percentage of Timely Assessments	I
	1	11 (Miam <mark>i</mark> -Dade)	T 4 D	4	100.00%	
Γ	2	15 (Palm Beach)	0	ο	N/A	
_	3	16 (Monroe)	0	0	N/A	
	4	17 (Broward)	0	0	N/A	
	5	19 (Indian River, Martin, Okeechobee, St. Lucie)	2	2	100.00%	
	6	20 (Charlotte, Collier, Glades, Hendry, Lee)	2	2	100.00%	
	7	TOTAL	8	8	100.00%	

Vocational Certifications

July 1, 2016 to October 10, 2016

	Circuit	Partner	l Voc	Currently Enrolled in cational/Empl rability Skills Training	Cei Issu	Vocation rtificates ued Since :. 27, 201	Total YTD Vocational Certificates Issued	Total YTD Certificates Issued (Successfully Discharged)	Total YTD Vocational Certificate Training (Successfully Discharged)	Success Rate	-
1	11 (Miami-Dade)	Eckerd Workforce		0		1	23	26	26	100.00%	
2	15 (Palm Beach)	НВІ		9		1	1)	5	5	100.00%	
3	16 (Monroe)	Eckerd		0		0	0	0	0	N/A	
4	17 (Broward)	НВІ		16		4	19	12	12	100.00%	
5	19 (Indian River, Martin, Okeechobee, St. Lucie)	Eckerd Workforce		2	ſ	2	1	6	6	100.00%	
6	20 (Charlotte, Collier, Glades, Hendry, Lee)	Eckerd Workforce	ľ	5	Τ	0		6	6	100.00%	
7	TOTAL			32		8	37	51	51	100.00%	

Employment July 1, 2016 to October 10, 2016

				All Youth Served		Successful Discharges			
	Circuit	Partner	Vocational Certificates Issued	Employed Youth Since August 2, 2016	All Youth Matched With Employment	Certified Youth	Certified Youth Matched With Employment	Success Rate	
1	11 (Miami-Dade)	Eckerd Workforce	23	3	38	26	26	100.00%	
2	15 (Palm Beach)	HBI	11	0	5	5	5	100.00%	
3	16 (Monroe)	Eckerd	0	0	0	0	0	N/A	
4	17 (Broward)	HBI	19	0	14	12	12	100.00%	
5	19 (Indian River, Martin, Okeechobee, St. Lucie)	Eckerd Workforce	7	0	10	6	6	100.00%	
6	20 (Charlotte, Collier, Glades, Hendry, Lee)	Eckerd Workforce	7	0	4	3	3	N/A	
7	TOTAL		67	3	70	51	51	100.00%	

F

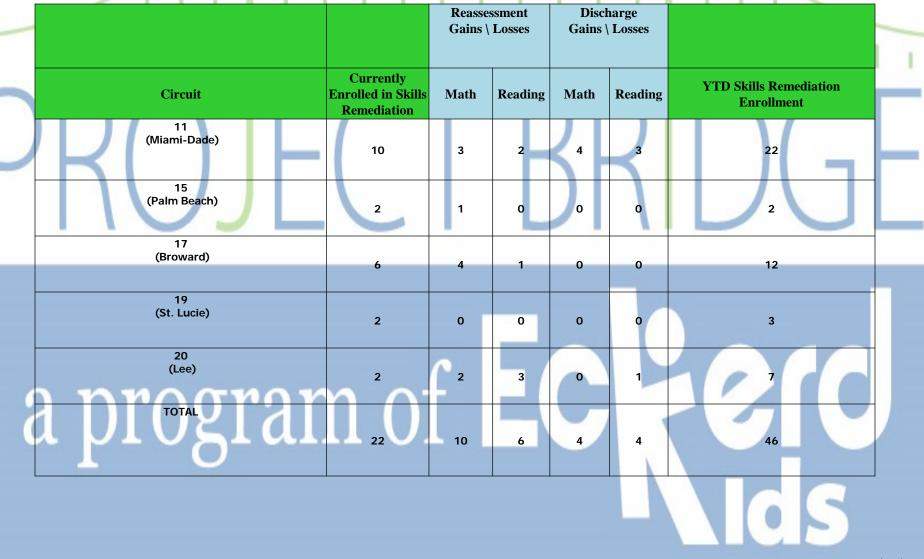
GED Certifications

July 1, 2016 to October 10, 2016

_		Circuit	Currently Enrolled in	Total Pre- GED Testing	Language Art GE		of Social Studies Section of GED		Science Sec	tion of GED	Math Section of GED		Total YTD GED Certificates	Success Rate
			GED	Completed	Attempted	Passed	Attempted	Passed	Attempted	Passed	Attempted	Passed	Obtained	
	1	11 (Miami-Dade)	2	0	0	0	0	0	0	0	0	0	0	N/A
	2	15 (Palm Beach)	0	0	0	2	0	1	0	1	0	1	1	100.00%
	3	16 (Monroe)	0	0	0	0	0	0	0	0	0	0	0	N/A
	4	17 (Broward)	0	0	O	0	0	0	0	0	0	0	0	N/A
	5	19 (Indian River, Martin, Okeechobee, St. Lucie)	0	1	0	1	0	1	0	1	0	1	0	100.00%
	6	20 (Charlotte, Collier, Glades, Hendry, Lee)	1	ο	ο	0	0	0	0	0	0	0	0	N\A
	7	TOTAL	3	1	0	3	0	2	0	2	0	2	2	100.00%

Skills Remediation

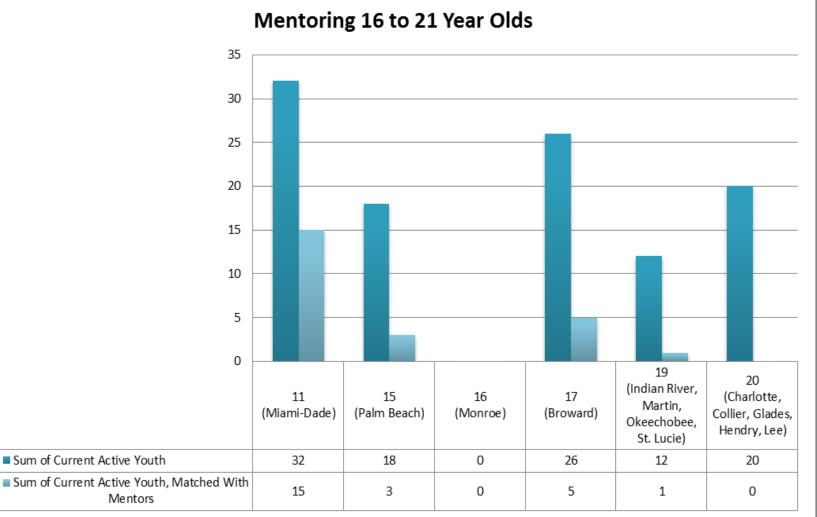
July 1, 2016 to October 10, 2016



Caseload As of October 10, 2016

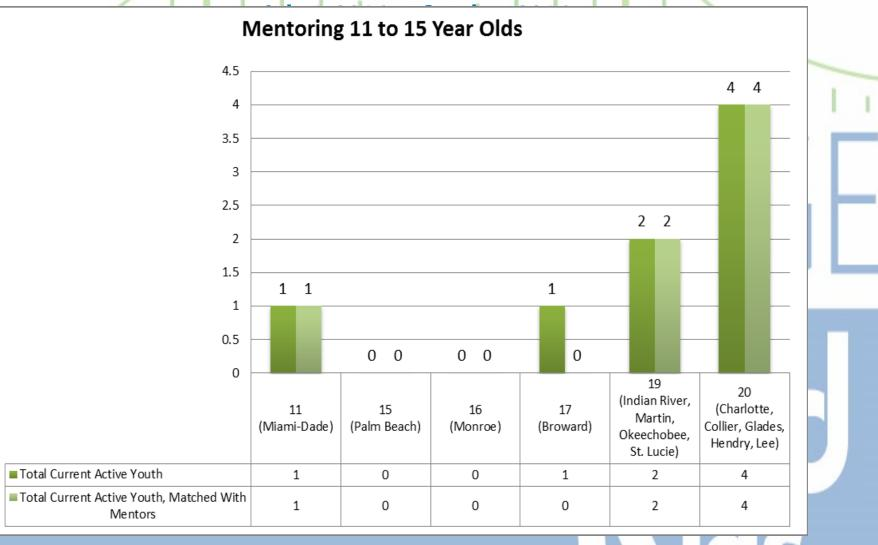
_		Circuit	Transition Coordinator	Community Caseload	1
٢	7	11 (Miami-Dade)	Harrell, Andriea		_
	2	11 (Miami- <mark>D</mark> ade)	McIntyre, Harold	18	
ľ	3	11 (Miami-Dade)	Leno, Christopher	2	
	4	15 (Palm Beach)	Bostick, Aquanett	20	
	5	17 (Broward)	Leno, Christopher	14	
	6	17 (Broward)	Malcolm, Oshane	14	
	7	19 (St. Lucie)	Mills, Thernell	9	
	8	19 (St. Lucie)	Norwood, Lashune	9	
	2	20 (Lee)	Hernandez, Rei	18	
	8	20 (Lee)	Albert, Jennifer	10	
			TOTAL	127	

Mentoring 16 to 21 Year Olds July 1, 2016 to October 10, 2016



13/2016

Mentoring 11 to 15 Year Olds



Staff Vacancies August 15, 2016

Budgeted Position	Circuits	Name	Date of Hire	Date of Vacancy	# of Days Vacant	Status	Comments
Transition Director	South Region	Claudia Laos	8/1/2013		0	1	
Program Manager	11. 16. 17	William Henderson	10/7/2013		0	1	
Program Manager	12 (Central) and 20 (South)	Kelly Starke	10/26/2015		0	1	Change as of 8/1
Program Manager	15 and 19	Lashune Norwood	3/31/2014		0	1	Promoted 8/1/16
Transition Coordinator	17 (Broward)	O'Shane Malcolm	8/1/2013		0	1	
Transition Coordinator	11 (Miami)	Andriea Harrell	$ \ \ \ \ \ \ \ \ \ \ \ \ \ $	3/22/16	0	1	HIRED
Transition Coordinator	17 (Broward)	Karen Needle	3/10/2014		0	1	Updated from C20 on 7/1/15
Transition Coordinator	11 (Miami-Dade)	Harold McIntyre	8/1/2013		0	1	
Transition Coordinator	17 (Broward)	Christopher Leno	8/3/15				Promoted/Hired as TSS 2/16/15 (Vacated by J. Laborda
Transition Coordinator (PT)	20 (Charlotte, Collier, Glades, Hendry, Lee)	Jennifer Albert	4/21/16				HIRED
Transition Coordinator	20 (Charlotte, Collier, Glades, Hendry, Lee)	Rei Hernandez	8/17/16	5/5/16		1	HIRED
Transition Coordinator	19 (Indian River, Martin, Okeechobee, St. Lucie)	Thernell Mills	9/7/16	8/1/16	0	1	HIRED)
Transition Coordinator	15 (Palm Beach)	Aquanett Bostick	2/3/2014		0	1	
Transition Support Specialist	17 (Broward)/11 (Miami Dade) Shared	Antonia Bell	9/19/16	5/10/16	0	1	HIRED
Transition Support Specialist	19 (Indian River, Martin, Okeechobee, St. Lucie)	Michael Thomas	9/15/14	7/17/2014	61	1	Hired-Started 9/15
Transition Support Specialist	15 (Palm Beach)	Leroy Powell	4/1/2014		0	0.5	
Transition Support Specialist	20 (Charlotte, Collier, Glades, Hendry, Lee)	Laterica McDonald	7/11/16			1	Hired
Transition Support Specialist	11 (Miami-Dade)	Tashonda Kirkland	7/24/15		0	1	Changed to C17
Transition Support	11 (Miami Dade)	Matthew Clark	4/29/16	17 New 10/15/15			10/13/201 FT C11

Partner Staff Vacancies October 10, 2016

Budgeted Position	Circuits	Name	Date of Hire	Date of Vacancy	# of Days Vacant	Status	Comments
HBI Regional Program Manager	Project Bridge South	Clarence Zanes	9/2/15	None	0	1	
HBI Sr. Program Manager	Circuits 15 & 17	Marie Dean					HIRED
HBI Career Services Coordinator	15 (Palm Beach)	Jermaine Austin					Hired
HBI Vocational Instructor	17 (Broward)	Dennis Morgan	12/21/15		0	1	Hired
HBI Mentoring Coordinator	ALL	Melissa Geiwitz	3/12/2014		0	0.5	
Eckerd Workforce Program Manager	Circuits 11, 17, 19, and 20	Mack Thomas	8/1/2013		0	0.5	
Eckerd Workforce Data Analyst	South Region	Yolanda Rucker	10/7/2013		0	1	
Eckerd Workforce Career Services Coordinator	19 (Indian River, Martin, Okeechobee, St. Lucie)	Jacqueline Rhaheed	12/3/2012		0	1	
Eckerd Workforce Career Services Coordinator	11 (Miami-Dade)	Yolanda Jester	6/15/15		0	1	
Eckerd Workforce Career Services Coordinator	11 (Miami-Dade)	Paula Ramirez	10/21/2013			1	
H&M Career Services Coordinator	20 (Charlotte, Collier, Glades, Hendry, Lee)	Mican Reid	8/30/16				HIRED
ECKERD PAXEN GED Instructor	20 (Charlotte, Collier, Glades, Hendry, Lee)	Karen Maxwell	7/29/15	4/14/15	0	0.5	Hired
ECKERD PAXEN GED	19 (Indian River, Martin, Okeechobee, St. Lucie)	Audrey Kaufman	11/3/15	8/11/2014	66	1	Hired
ECKERD PAXEN GED	11 (Miami-Dade)	Aaron Strumski	6/13/16	8/21/15	0	1	HIRED
ECKERD PAXEN Education Coordinator	South Region	Claire Nomura	10/21/2013		0	1	
ECKERD PAXEN GED Instructor	15 (Palm Beach) & 17 (Broward)	George Adams	5/20/16	11/20/15	18	0.5	HIRED