

South Region August 18, 2016

Conference Line: (855) 244-8681 Participant Pin: 74443241#

Host: Claudia Laos, Transition Director

South Florida Data Packet

for August 18, 2016

- <u>Performance Outputs</u>
- <u>Performance Outcomes</u>
- <u>Census Summary</u>
- <u>YTD Census Summary</u>
- <u>Census Trends</u>
- <u>YTD Discharge Analysis</u>
- <u>Timeliness of Admission</u>
- <u>Assessments</u>

- Vocational Certifications
- <u>Employment</u>
- <u>GED Certifications</u>
- <u>Skills Remediation</u>
- <u>Caseload</u>
- <u>Mentoring</u>, 16-21
- <u>Mentoring</u>, <u>11-15</u>
- <u>Staff Vacancies</u>
- Partner Staff Vacancies

Performance Outputs July 1, 2016 – August 15, 2016

-		Output Measure	Numerator /	/ Denominator	Performance	Minimum Standard	Goal Achieved?	1
	1	If referral is made while in residential commitment facility, youths shall be admitted to the program, with services beginning in four (4) business days.	38	38	100.00%	95.00%	YES	
	Ζ	Youths referred for services shall be admitted to the program, and have service begin within five (5) business days, if the referral was made after the youth's release from commitment.	17	17	100.00%	95.00%	YES	
	3	Youths referred to receive vocational certification, complete the class and are certified. HBI	8	8	100.00%	85.00%	YES	
·	4	Youths referred to receive vocational certification, complete the class and are certified. H&M	7	7	100.00%	85.00%	YES	
	3	Youths admitted for services, shall successfully complete the goals that were identified in the Service Plan. (Blue: Successful vs. All Discharges) (Red: Successful vs. Non-Successful)	1 Of	34 26	76.47% 100.00%	85.00% 85.00%	NO YES	
	6	Youths successfully completing the program, shall be matched with a Pro-Social Supportive Adult.	16	20	80.00%	80.00%	NO	

Performance Outcomes July 1, 2016 – August 15, 2016

	Outcome Measure	Numerator /	/ Denominator	Performance	Minimum Standard	Goal Achieved?	1
1	Youth receiving services shall not be arrested for a new violation, and subsequently, adjudicated during services.	32	32	100.00%	75.00%	YES	
2	Youth receiving services shall not be arrested for a new violation, and subsequently, adjudicated one (1) year after release from the program.	22	26	84.00%	85.00%	No	
3	Youth completing vocational certification classes will be matched with employment.	17	17	100.00%	80.00%	YES	
4	Youth completing vocational certification classes will be matched with employment. (From August 15, 2015 to August 15, 2016)	189	190	99.47%	80.00%	YES	
5	Youth receiving GED preparation classes will obtain a GED.	0	0	N/A%	80.00%	N/A	0

Census Summary August 1, 2016 – August 31, 2016

					Census				Projec	ctions	
Г		Circuit	Beginning Census	Admissions	Discharges	Ending Census	Contract Census	Circuit	Projected Intakes (Within 30 Days)	Projected Discharges (Within 30 Days)	
_	1	11 (Miami-Dade)	29	(3	34	28	11 (Miami-Dade)	6	-	
	2	15 (Palm Beach)	21	2	6	22	19	15 (Palm Beach)	8_		
_	3	16 (Manroa)	0	0	0	0	0	16 (Monroe)	0	0	
		(Monroe)						(Wonroe)			
	4	17 (Broward)	18	12	3	28	37	17 (Broward)	9	4	
	5	19 (Indian River, Martin, Okeechobee, St. Lucie))gra	am	Ot	16	-17	19 (Indian River, Martin, Okeechobee, St. Lucie)	11	3	
	6	20 (Charlotte, Collier, Glades, Hendry, Lee)	20	5	4	23	24	20 (Charlotte, Collier, Glades, Hendry, Lee)	14	3	
	7	TOTAL	101	28	19	123	127	TOTAL	48	17 <u>8/18/20</u> 1	16

YTD Census Summary July 1, 2015 to August 15, 2016

		Circuit	Contract Census	Admissions	Discharges	Total Served (Unduplicated)
	1	11 (Miami-Dade)	28		15	47
	2	15 (Palm Beach)	19	8	11	31
	3	16 (Monroe)	0	0	0	0
	4	17 (Broward)	37	19	11	36
	5	19 (Indian River, Martin, Okeechobee, St. Lucie)		7	8	24
Ł	6	20 (Charlotte, Collier, Glades, Hendry, Lee)	24	13	9	29
	7	TOTAL	127	62	54	167

YTD Discharge Analysis

July 1, 2015 to August 15, 2016

_				Adminis	strative Dis	charges		Early Ter	mination	Full-Term	Discharge		
		Circuit	Inactive Status (MH- SA-Medical- Detention- Jail-Travel)	Moved Out of Jurisdiction	Program Terminated- Inappropriat e Placement- Referral Withdrawn	Program Terminated- Inappropriat e Placement- Referral **NEW** Withdrawn by JPO	Unable to Locate for Intake- Refused Services	Jurisdiction Lost	Terminated- Court Order	Non- Completion, Referred Back to Court/DJJ	Program Successfully Completed	TOTALS	
	1	11 (Miami-Dade)	2	0	0	2	2	0	D	0	9	15	
	2	15 (Palm Beach)	2	1	0	1	3	0	0	0	4	11	
	3	16 (Monroe)	0	0	0	0	0	0	0	0	0	0	
	4	17 (Broward)	1	0	0	2	3	0	0	0	5	-11	
	5	19 (Okeechobee)	σr	วท	1.	2	2	0-	0	0	3	8	
	6	20 (Collier)	02	0	0	1	1	0	0	0	5	9	
	7	TOTAL	8	1	0	8	11	0	0	0	26	54	

Timeliness of Admission

August 2, 2016 to August 15, 2016

-		Circuit	Number of Intakes	Number of Timely Intakes	Percentage of Timely Intakes
r	1	11 (Miami-Dade)	5	D 5	100.00%
۲	2	15 (Palm Beach)	чЦ	KI	100.00%
	3	16 (Monroe)		0	N/A
	4	17 (Broward)	6	6	100.00%
	5	19 (Indian River, Martin, Okeechobee, St. Lucie)	2	2	100.00%
	26	20 (Charlotte, Collier, Glades, Hendry, Lee)		7 5	100.00%
	7	TOTAL	19	19	100.00%
·					

Timeliness of Assessments

August 2, 2016 to August 15, 2016

-		Circuit	Number of Assessments	Number of Timely Assessments	Percentage of Timely Assessments	1
Γ	1	11 (Miami-Dade)	10	10	100.00%	
٢	2	15 (Palm Beach)	0	Π	N/A	
-	3	16 (Monroe)	0	0	N/A	
	4	17 (Broward)	2	3	66.67%	
	5	19 (Indian River, Martin, Okeechobee, St. Lucie)	2	2	100.00%	
	6	20 (Charlotte, Collier, Glades, Hendry, Lee)		4	100.00%	
	7	TOTAL	19	18	94.74%	

Vocational Certifications

July 1, 2016 to August 15, 2016

-		Circuit	Partner	Currently Enrolled in Vocational/En oyability Skil Training	ipl C	al Vocationa Certificates Isued Since gust 2, 2016	Vocational Certificates	Total YTD Certificates Issued (Successfully Discharged)	Total YTD Vocational Certificate Training (Successfully Discharged)	Success Rate	1
	1	11 (Miami-Dade)	Eckerd Workforce	2		3	-13	9	9	100.00%	
:	2	15 (Palm Beach)	HBI	6		0	3	2	2	100.00%	
	3	16 (Monroe)	Eckerd	0		0	0	0	0	100.00%	
	4	17 (Broward)	HBI	15		1	9	6	6	100.00%	
!	5	19 (Indian River, Martin, Okeechobee, St. Lucie)	Eckerd Workforce	1	- 7	5 1 I	2	1	1	100.00%	
2	6	20 (Charlotte, Collier, Glades, Hendry, Lee)	Eckerd Workforce	N • ()	0	0	0	0	100.00%	
	7	TOTAL		36		5	27	17	17	100.00%	

Employment July 1, 2016 to August 15, 2016

				All Youth Served		Successful Discharges			
	Circuit	Partner	Vocational Certificates Issued	Employed Youth Since August 2, 2016	All Youth Matched With Employment	Certified Youth	Certified Youth Matched With Employment	Success Rate	
1	11 (Miami-Dade)	Eckerd Workforce	13	2	25	9	9	100.00%	
2	15 (Palm Beach)	HBI	33	0	2	2	2	100.00%	
3	16 (Monroe)	Eckerd	0	0	0	0	0	N/A	
4	17 (Broward)	HBI	9	0	4	5	5	100.00%	
5	19 (Indian River, Martin, Okeechobee, St. Lucie)	Eckerd Workforce	2	0	3	1	1	100.00%	
6	20 (Charlotte, Collier, Glades, Hendry, Lee)	Eckerd Workforce	0	0	0	0	0	N/A	
7	TOTAL		27	2	34	17	17	100.00%	

5

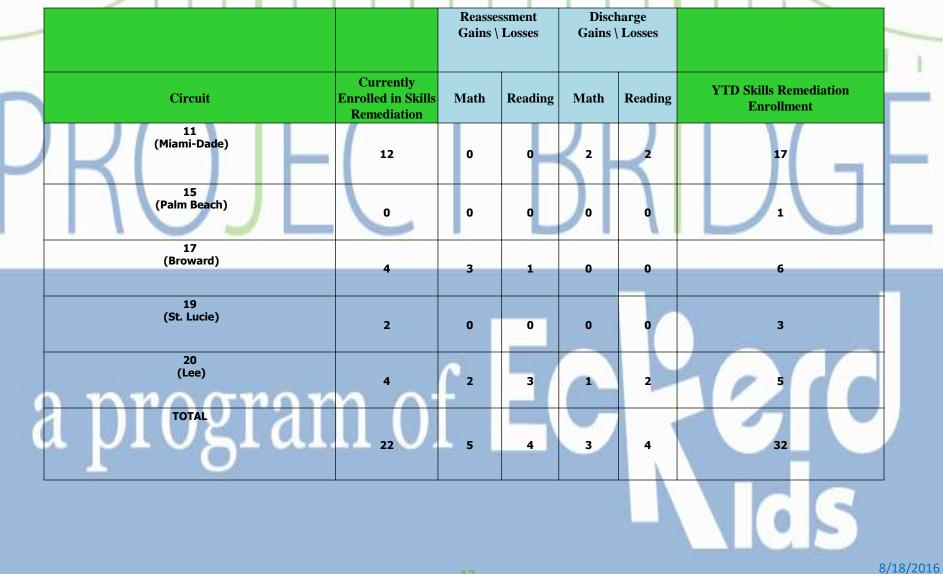
GED Certifications

July 1, 2016 to August 15, 2016

	Circuit	Currently Enrolled in	Total Pre- GED Testing	Language Ar GI		Social Studie GE		Science Sec	tion of GED	Math Sect	ion of GED	Total YTD GED Certificates	Success Rate
		GED	Completed	Attempted	Passed	Attempted	Passed	Attempted	Passed	Attempted	Passed	Obtained	
1	11 (Miami-Dade)	0	0	0	0	0	0	0	0	0	0	0	N/A
2	15 (Palm Beach)	0	0	0	0	0	0	0	0	0	0	0	N/A
3	16 (Monroe)	0	0	0	0	0	0	0	0	0	0	0	N/A
4	17 (Broward)	0	0	0	0	0	0	0	0	0	0	0	N/A
5	19 (Indian River, Martin, Okeechobee, St. Lucie)	0	0	0	0	0	0	0	0	0	0	0	N/A
6	20 (Charlotte, Collier, Glades, Hendry, Lee)	0	0	0	0	0	0	0	0	0	0	0	N\A
7	TOTAL	0	0	0	0	0	0	0	0	0	0	0	N\A

Skills Remediation

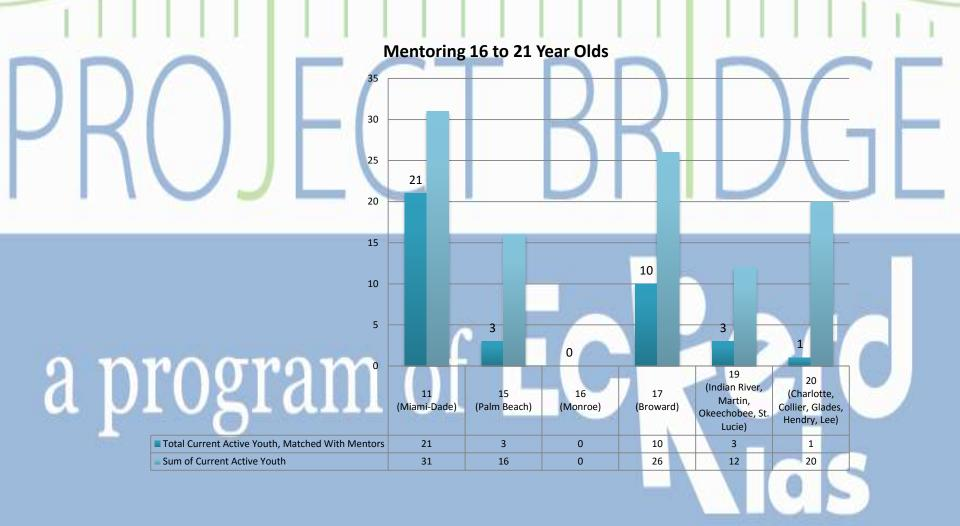
July 1, 2016 to August 15, 2016



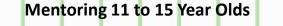
Caseload As of August 15, 2016

_		Circuit	Transition Coordinator	Community Caseload	i
r		11 (Miami-Dade)	Harrell, Andriea		-
		11 (Miami-Dade)	McIntyre, Harold	21	
Þ		11 (Miami-Dade)	Leno, Christopher	2	_
	2	15 (Palm Beach)	Bostick, Aquanett	23	
-	4	17 (Broward)	Leno, Christopher	17	
	4	17 (Broward)	Malcolm, Oshane	13	
	5	19 (St. Lucie)	Norwood, Lashune	16	
	7	20 (Lee)	Starke, Kelly	12	
	8	20 (Lee)	Albert, Jennifer	9	
			TOTAL	123	

Mentoring 16 to 21 Year Olds July 1, 2016 to August 15, 2016



Mentoring 11 to 15 Year Olds July 1, 2016 to August 15, 2016



5

3

15

(Palm Beach)

5

3

2 2

19

(Indian River,

Martin,

Okeechobee, St.

Lucie)

2

2

0 0

17

(Broward)

0

0

1 1

20

(Charlotte,

Collier, Glades,

Hendry, Lee)

1

1

6

5

4

3

2

1

a prograi

Total Current Active Youth, Matched With Mentors

Total Current Active Youth

2

0

11

(Miami-Dade)

2

0

0 0

16

(Monroe)

0

0

Staff Vacancies August 15, 2016

Budgeted Position	Circuits	Name	Date of Hire	Date of Vacancy	# of Days Vacant	Status	Comments
Transition Director	South Region	Claudia Laos	8/1/2013		0	1	
Program Manager	11. 16. 17	William Henderson	10/7/2013		0	1	
Program Manager	12 (Central) and 20 (South)	Kelly Starke	10/26/2015		0	1	Change as of 8/1
Program Manager	15 and 19	Lashune Norwood	3/31/2014		0	1	Promoted 8/1/16
Transition Coordinator	17 (Broward)	O'Shane Malcolm	8/1/2013		0	1	
Transition Coordinator	11 (Miami)	Andriea Harrell		3/22/16	0	1	HIRED
Transition Coordinator	17 (Broward)	Karen Needle	3/10/2014		0	1	Updated from C20 on 7/1/15
Transition Coordinator	11 (Miami-Dade)	Harold McIntyre	8/1/2013		0	1	
Transition Coordinator	17 (Broward)	Christopher Leno	8/3/15				Promoted/Hired as TSS 2/16/15 (Vacated by J. Laborda
Transition Coordinator (PT)	20 (Charlotte, Collier, Glades, Hendry, Lee)	Jennifer Albert	4/21/16				HIRED
Transition Coordinator	20 (Charlotte, Collier, Glades, Hendry, Lee)	Rei Hernandez	8/17/16	5/5/16		1	HIRED
Transition Coordinator	19 (Indian River, Martin, Okeechobee, St. Lucie)	Vacant	3/31/2014	8/1/16	0	1	Pending Clearance (L. Norwood promoted)
Transition Coordinator	15 (Palm Beach)	Aquanett Bostick	2/3/2014		0	1	
Transition Support Specialist	17 (Broward)/11 (Miami Dade) Shared	Vacant		5/10/16	0	1	In BG Clearance Process
Transition Support Specialist	19 (Indian River, Martin, Okeechobee, St. Lucie)	Michael Thomas	9/15/14	7/17/2014	61	1	Hired-Started 9/15
Transition Support Specialist	15 (Palm Beach)	Leroy Powell	4/1/2014		0	0.5	
Transition Support Specialist	20 (Charlotte, Collier, Glades, Hendry, Lee)	Laterica McDonald	7/11/16			1	Hired
Transition Support Specialist	11 (Miami-Dade)	Tashonda Kirkland	7/24/15		0		Changed to C17
Transition Support	11 (Miami Dade)	Matthew Clark	4/29/16	17 New 10/15/15			8/18/203 FT C11

Partner Staff Vacancies August 15, 2016

Circuits	Name	Date of Hire	Date of Vacancy	# of Days Vacant	Status	Comments
Project Bridge South	Clarence Zanes	9/2/15	None	0	1	
Circuits 15 & 17	Marie Dean					HIRED
15 (Palm Beach)	Jermaine Austin					Hired
17 (Broward)	Dennis Morgan	12/21/15		0	1	Hired
ALL	Melissa Geiwitz	3/12/2014		0	0.5	
Circuits 11, 17, 19, and 20	Mack Thomas	8/1/2013		0	0.5	
South Region	Yolanda Rucker	10/7/2013		0	1	
19 (Indian River, Martin, Okeechobee, St. Lucie)	Jacqueline Rhaheed	12/3/2012		0	1	
11 (Miami-Dade)	Yolanda Jester	6/15/15		0	1	
11 (Miami-Dade)	Paula Ramirez	10/21/2013			1	
20 (Charlotte, Collier, Glades, Hendry, Lee)	Rei Hernandez	4/4/16	8/17/16			HIRED
20 (Charlotte, Collier, Glades, Hendry, Lee)	Karen Maxwell	7/29/15	4/14/15	0	0.5	Hired
19 (Indian River, Martin, Okeechobee, St. Lucie)	Audrey Kaufman	11/3/15	8/11/2014	66	1	Hired
11 (Miami-Dade)	Aaron Strumski	6/13/16	8/21/15	0	1	HIRED
South Region	Claire Nomura	10/21/2013		0	1	
15 (Palm Beach) & 17 (Broward)	George Adams	5/20/16	11/20/15	18	0.5	HIRED
	Project Bridge South Circuits 15 & 17 (Palm Beach) 15 (Palm Beach) 17 (Broward) ALL ALL ALL Circuits 11, 17, 19, and 20 (Circuits 11, 17, 19, and 20 (Indian River, Martin, Okeechobee, St. Lucie) 11 (Miami-Dade) (Charlotte, Collier, Glades, Hendry, Lee) (Charlotte, Collier, Glades, Hendry, Lee) (Indian River, Martin, Okeechobee, St. Lucie) (Charlotte, Collier, Glades, Hendry, Lee) (Indian River, Martin, Okeechobee, St. Lucie) (Indian River, Martin, Okeechobee, St. Lucie) 11 (Miami-Dade) (Indian River, Martin, Okeechobee, St. Lucie)	Project Bridge SouthCircuits 15 & 17Marie DeanCircuits 15 & 17Marie Dean15 (Palm Beach)Jermaine Austin17 (Broward)Dennis MorganALLMelissa GeiwitzCircuits 11, 17, 19, and 20Mack ThomasSouth RegionYolanda Rucker19 (Indian River, Martin, Okeechobee, St. Lucie)Yolanda Jester11 (Miami-Dade)Yolanda Jester20 (Charlotte, Collier, Glades, Hendry, Lee)Rei Hernandez20 (Charlotte, Collier, Glades, Hendry, Lee)Karen Maxwell19 (Indian River, Martin, Okeechobee, St. Lucie)Audrey Kaufman20 (Charlotte, Collier, Glades, Hendry, Lee)Audrey Kaufman11 (Miami-Dade)Audrey Kaufman15 (Palm Beach) &Claire Nomura	Project Bridge SouthClarence Zanes9/2/15Circuits 15 & 17Marie Dean15(Palm Beach)Jermaine Austin12/21/1517 (Broward)Dennis Morgan12/21/15ALLMelissa Geiwitz3/12/2014Circuits 11, 17, 19, and 20Mack Thomas8/1/2013South RegionYolanda Rucker10/7/201319 (Indian River, Martin, Okeechobee, St. Lucie)Jacqueline Rhaheed12/3/2012(Miami-Dade)Paula Ramirez10/21/201320 (Charlotte, Collier, Glades, Hendry, Lee)Karen Maxwell7/29/1519 (Indian River, Martin, Okeechobee, St. Lucie)Karen Maxwell7/29/1510 (Indian River, Martin, Okeechobee, St. Lucie)Karen Maxwell7/29/1511 (Miami-Dade)Audrey Kaufman11/3/1515 (Palm Beach) & South RegionClaire Nomura5/20/16	Project Bridge SouthClarence Zanes9/2/15NoneCircuits 15 & 17Marie Dean	Project Bridge SouthClarence Zanes9/2/15None0Circuits 15 & 17Marie Dean<	Project Bridge SouthClarence Zanes9/2/15None0Circuits 15 8.17Marie DeanIII(glaim Beach)Jermaine AustinIIII15 (grownard)Jermaine AustinIIIII17 (grownard)Dennis MorganII/2/21/15I0IIALLMelissa Geivitz3/12/2014I00.5IIALLMelissa Geivitz3/12/2014I00.5IISouth RegionVolanda Rucker10/7/2013I001IIndiam-DaeleJacqueline Rhaheed12/3/2012I0III(Mam-Daele)Jocqueline Rhaheed10/21/2013I0II<