The first name in second chances.<sup>™</sup>



South Region October 8, 2015

**Host: Claudia Laos, Transition Director** 





# **South Florida Data Packet** for October 5, 2015





- <u>Performance Outputs</u>
- <u>Performance Outcomes</u>
- Census Summary
- YTD Census Summary
- Census Trends
- YTD Discharge Analysis
- <u>Timeliness of Admission</u>
- Assessments

- Vocational Certifications
- <u>Employment</u>
- <u>GED Certifications</u>
- <u>Skills Remediation</u>
- Caseload
- Mentoring, 16-21
- Mentoring, 11-15
- Staff Vacancies
- Partner Staff Vacancies

Eckerd

## **Performance Outputs July 1, 2015 – October 5, 2015**



PROJECT	BR DGE
DAVENI (L)	HBI

	<del></del>					DAVENI (LICAN
	Output Measure	Numerator /	/ Denominator	Performance	Minimum Standard	Goal Achieved?
1	If referral is made while in residential commitment facility, youths shall be admitted to the program, with services beginning in four (4) business days.	54	55	98.18%	95.00%	YES
2	Youths referred for services shall be admitted to the program, and have service begin within five (5) business days, if the referral was made after the youth's release from commitment.	40	41	97.56%	95.00%	YES
3	Youths referred to receive vocational certification, complete the class and are certified. <b>HBI</b>	22	22	100.00%	85.00%	YES
4	Youths referred to receive vocational certification, complete the class and are certified. <b>H&amp;M</b>	22	22	100.00%	85.00%	YES
	Youths admitted for services, shall successfully complete the goals that were identified in the	68	98	69.39%	85.00%	NO
5	Service Plan. (Blue: Successful vs. All Discharges) (Green: Successful vs. Non-Successful)	68	68	100.00%	85.00%	YES
6	Youths successfully completing the program, shall be matched with a Pro-Social Supportive Adult.	65	68	95.59%	80.00%	YES

## **Performance Outcomes**





				DAVENI (14)				
	Outcome Measure	Numerator /	/ Denominator	Performance	Minimum Standard	Goal Achieved?		
1	Youth receiving services shall not be arrested for a new violation, and subsequently, adjudicated during services.	109	109	100.00%	80.00%	YES		
2	Youth receiving services shall not be arrested for a new violation, and subsequently, adjudicated one (1) year after release from the program.	17	17	100.00%	80.00%	YES		
3	Youth successfully completing services shall demonstrate improvement in a minimum of one identified criminogenic risk-factor, as identified by the department's Positive Achievement Change Tool.  (Data is based on Moderate-High, or High Risk to Re-Offend.)	12	18	67.00%	90.00%	NO		
4	Youth completing vocational certification classes will be matched with employment.	45	43	95.56%	80.00%	YES		
5	Youth completing vocational certification classes will be matched with employment. (From August 3, 2014 to August 3, 2015)	157	147	93.63%	80.00%	YES		
6	Youth receiving GED preparation classes will obtain a GED.	0	1	0.00%	80.00%	NO		

# **Census Summary**October 1, 2015 to October 31, 2015





		Proje	Projections						
	Circuit	Beginning Census	Admissions	Discharges	Ending Census	Contract Census	Circuit	Projected Intakes (Within 30 Days)	Projected Discharges (Within 30 Days)
1	<b>11</b> (Miami-Dade)	39	3	2	39	28	<b>11</b> (Miami-Dade)	7	14
2	<b>15</b> (Palm Beach)	14	0	0	14	19	<b>15</b> (Palm Beach)	3	11
3	<b>16</b> (Monroe)	1	0	0	1	2	<b>16</b> (Monroe)	0	0
4	<b>17</b> (Broward)	34	1	0	35	37	<b>17</b> (Broward)	8	11
5	<b>19</b> (Indian River, Martin, Okeechobee, St. Lucie)	14	1	1	14	17	19 (Indian River, Martin, Okeechobee, St. Lucie)	2	2
6	<b>20</b> (Charlotte, Collier, Glades, Hendry, Lee)	12	2	1	13	24	<b>20</b> (Charlotte, Collier, Glades, Hendry, Lee)	8	4
7	TOTAL	114	7	4	116	127	TOTAL	28	38

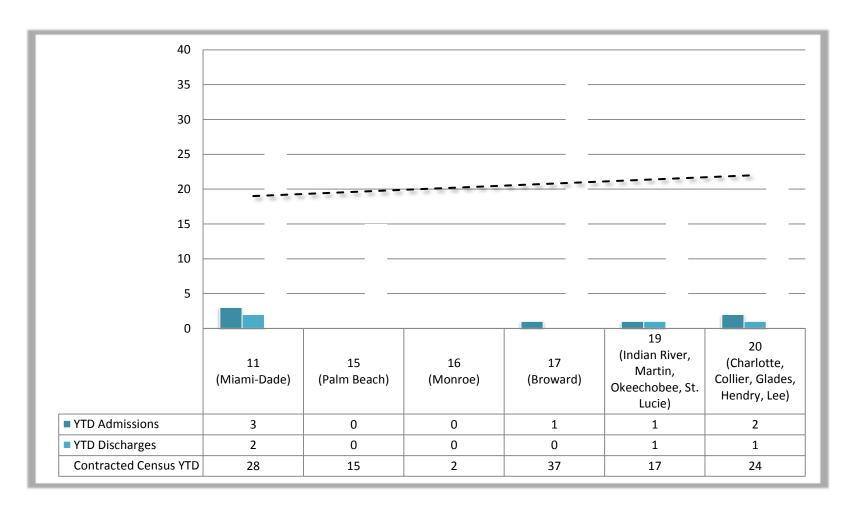
### **YTD Census Trend**



October 1, 2015 to October 31, 2015









## **YTD Census Summary**





	Circuit	Contract Census	Admissions	Discharges	Total Served (Unduplicated)
1	<b>11</b> (Miami-Dade)	28	43	39	72
2	<b>15</b> (Palm Beach)	19	8	17	31
3	<b>16</b> (Monroe)	2	1	2	3
4	<b>17</b> (Broward)	37	52	39	71
5	<b>19</b> (Indian River, Martin, Okeechobee, St. Lucie)	17	20	16	28
6	<b>20</b> (Charlotte, Collier, Glades, Hendry, Lee)	24	19	28	39
7	TOTAL	127	143	141	244



## **YTD Discharge Analysis**



										DΛ	VENI LISAA LIR
			Adminis	strative Dis	charges		Early Ter	mination	Full-Term	Discharge	
	Circuit	Inactive Status (MH- SA-Medical- Detention- Jail-Travel)	Moved Out of Jurisdiction	Program Terminated- Inappropriat e Placement- Referral Withdrawn	Program Terminated- Inappropriat e Placement- Referral **NEW** Withdrawn by JPO	Unable to Locate for Intake- Refused Services	Jurisdiction Lost	Terminated- Court Order	Non- Completion, Referred Back to Court/DJJ	Program Successfully Completed	TOTALS
1	11 (Miami-Dade)	8	0	0	6	8	0	0	0	17	39
2	15 (Palm Beach)	6	0	0	1	1	0	0	0	9	17
3	16 (Monroe)	1	0	0	0	0	0	0	0	1	2
4	17 (Broward)	5	0	0	8	5	0	0	0	21	39
5	19 (Okeechobee)	4	0	0	1	5	0	0	0	6	16
6	20 (Collier)	4	0	0	5	4	0	1	0	14	28
7	TOTAL	28	0	0	21	23	0	1	0	68	141



## **Timeliness of Admission**

September 1, 2015 to October 5, 2015



				DAVEN (LEAN
	Circuit	Number of Intakes	Number of Timely Intakes	Percentage of Timely Intakes
1	<b>11</b> (Miami-Dade)	9	9	100.00%
2	<b>15</b> (Palm Beach)	0	0	0.00%
3	<b>16</b> (Monroe)	1	1	100.00%
4	<b>17</b> (Broward)	10	10	100.00%
5	<b>19</b> (Indian River, Martin, Okeechobee, St. Lucie)	8	8	100.00%
6	<b>20</b> (Charlotte, Collier, Glades, Hendry, Lee)	5	3	60.00%
7	TOTAL	33	31	93.94%



## **Timeliness of Assessments**

Septeber1, 2015 to October 5, 2015



				I / LIN
	Circuit	Number of Assessments	Number of Timely Assessments	Percentage of Timely Assessments
1	<b>11</b> (Miami-Dade)	22	21	95.45%
2	<b>15</b> (Palm Beach)	0	0	N/A
3	<b>16</b> (Monroe)	2	2	100.00%
4	<b>17</b> (Broward)	19	16	84.21%
5	<b>19</b> (Indian River, Martin, Okeechobee, St. Lucie)	22	20	90.91%
6	<b>20</b> (Charlotte, Collier, Glades, Hendry, Lee)	8	8	100.00%
7	TOTAL	73	67	91.78%



## **Vocational Certifications**



- 1								17 CLIV	10,000
	Circuit	Partner	Currently Enrolled in Vocational/Empl oyability Skills Training	Total Vocational Certificates Issued Since July 7, 2015	Total YTD Vocational Certificates Issued	Total YTD Certificates Issued (Successfully Discharged)	Total YTD Vocational Certificate Training (Successfully Discharged)	Success Rate	
1	<b>11</b> (Miami-Dade)	Н&М	5	2	11	14	14	100.00%	
2	<b>15</b> (Palm Beach)	НВІ	5	0	6	2	2	100.00%	
3	<b>16</b> (Monroe)	Eckerd	0	0	1	1	0	0.00%	
4	17	Н&М	0	0	0	0	0	NaN	
4	(Broward)	нві	10	4	19	20	20	100.00%	
5	19 (Indian River, Martin, Okeechobee, St. Lucie)	Н&М	0	1	4	3	3	100.00%	
6	<b>20</b> (Charlotte, Collier, Glades, Hendry, Lee)	Н&М	1	0	3	5	5	100.00%	
7	TOTAL		21	7	44	45	44	97.78%	



## Employment



							D	ALENI LIEAN	
				All Youth Served		Successful Discharges			
	Circuit	Partner	Vocational Certificates Issued	Employed Youth Since July 21, 2015	All Youth Matched With Employment	Certified Youth	Certified Youth Matched With Employment	Success Rate	
1	11 (Miami-Dade)	н&м	16	2	36	14	14	100.00%	
2	15 (Palm Beach)	НВІ	6	1	4	4	2	50.00%	
3	16 (Monroe)	Eckerd	1	0	1	1	1	100.00%	
4	17	Н&М	0	0	1	0	0	NaN	
4	(Broward)	НВІ	19	1	19	20	18	90.00%	
5	19 (Indian River, Martin, Okeechobee, St. Lucie)	н&м	11	0	6	5	3	60.00%	
6	20 (Charlotte, Collier, Glades, Hendry, Lee)	н&м	4	1	8	6	5	83.33%	
7	TOTAL		57	5	75	50	43	86.00%	



## **GED Certifications**





												IN PAR	TNERSHIP WITH
	Circuit	Currently Enrolled in	CED	Language Ar GI	ts Section of ED	Social Studie GI	es Section of ED	Science Sec	tion of GED	Math Secti	ion of GED	Total YTD GED Certificates	Success Rate
		GED	Completed	Attempted	Passed	Attempted	Passed	Attempted	Passed	Attempted	Passed	Obtained	
1	<b>11</b> (Miami-Dade)	0	o	0	0	0	0	0	0	0	0	0	0.00%
2	<b>15</b> (Palm Beach)	0	0	0	0	0	0	0	0	0	0	0	NaN
3	16 (Monroe)	0	0	0	0	0	0	0	0	0	0	0	N/A
4	17 (Broward)	0	o	0	0	0	0	0	0	0	0	0	NaN
5	19 (Indian River, Martin, Okeechobee, St. Lucie)	0	0	0	2	0	1	0	1	1	0	0	0.00%
6	20 (Charlotte, Collier, Glades, Hendry, Lee)	0	o	0	0	0	0	0	0	0	0	0	0.00%
7	TOTAL	0	0	0	2	0	1	0	1	1	0	0	0.00%



## **Skills Remediation**



	Circuit	Currently Enrolled in Skills	/D	Number of Youth with Gains (Reassessment)			Number of Youth with Gains (Discharge)			
	Circuit	Remediation	Math	Reading	Language	Math	Reading	Language	Remediation Enrollment	
1	11 (Miami-Dade)	9	7	6	0	1	1	0	24	
2	15 (Palm Beach)	0	1	1	0	5	5	0	7	
3	<b>16</b> (Monroe)	0	0	0	0	0	0	0	0	
4	17 (Broward)	4	0	0	0	1	0	0	5	
5	19 (Okeechobee)	5	0	1	0	0	0	0	7	
6	20 (Lee)	0	0	1	0	0	0	0	0	
7	TOTAL	18	8	8	0	7	6	0	43	



# Caseload As of October 5, 2015



			DAVENI (ASA)
	Circuit	Transition Coordinator	Community Caseload
1	11 (Miami-Dade)	Kelly, Errol	18
1	11 (Miami-Dade)	McIntyre, Harold	21
2	15 (Palm Beach)	Bostick, Aquanett	14
3	16 (Monroe)	Malcolm, Oshane	1
4	17 (Broward)	Leno, Christopher	18
4	17 (Broward)	Malcolm, Oshane	17
5	19 (St. Lucie)	Norwood, Lashune	13
6	20 (Lee)	Starke, Kelly	13
		TOTAL	115

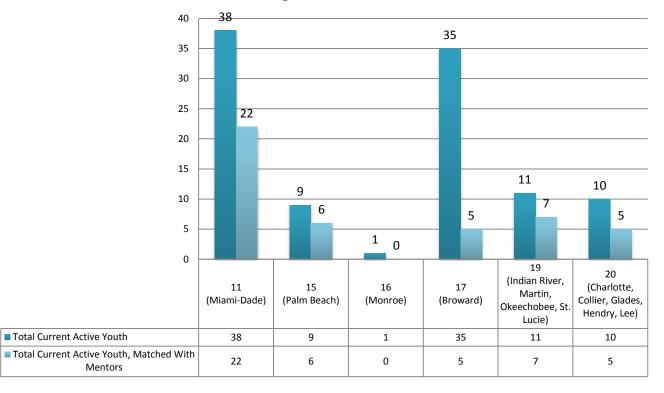


## Mentoring 16 to 21 Year Olds

July 1, 2015 to October 5, 2015



#### **Mentoring 16 to 21 Year Olds**

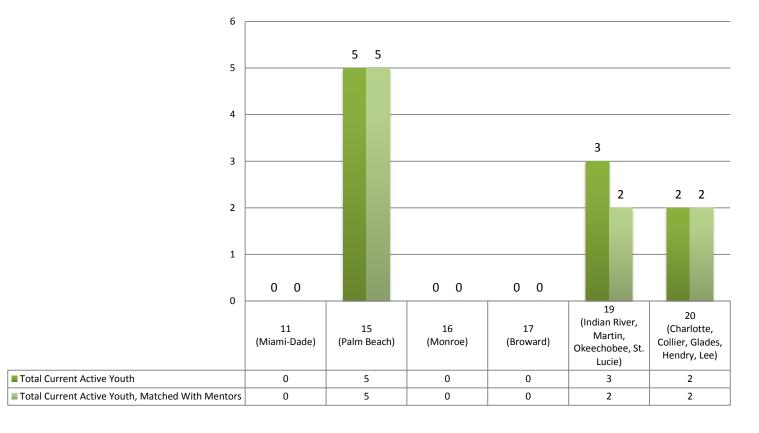




## Mentoring 11 to 15 Year Olds July 1, 2015 to October 5, 2015



#### Mentoring 11 to 15 Year Olds



## **Staff Vacancies,** As of August 31, 2015

Budgeted Position	Circuits	Name	Date of Hire	Date of Vacancy	# of Days Vacant	Status	Comments
Transition Director		Claudia Laos	8/1/2013		0	1	
Program Manager (East)		William Henderson	10/7/2013		0	1	
Program Manager (West)		Elizabeth MacKenzie	5/19/2014		0	1	
Transition Coordinator	17 (Broward)	O'Shane Malcolm	8/1/2013		0	1	
Transition Coordinator	11 (Miami)	Errol Kelly	4/7/2014		0	1	
Transition Coordinator	17 (Broward)	Karen Needle	3/10/2014		0	1	Updated from C20 on 7/1/15
Transition Coordinator	11 (Miami-Dade)	Harold McIntyre	8/1/2013		0	1	
Transition Coordinator	17 (Broward)	Christopher Leno	8/3/15				Promoted/Hired as TSS 2/16/15 (Vacated by J. Laborda
Transition Coordinator	20 (Charlotte, Collier, Glades, Hendry, Lee)	Vacant		7/1/15	20	1	Applicant in Clearance, covered by K. Needle
Transition Coordinator	19 (Indian River, Martin, Okeechobee, St. Lucie)	Lashune Norwood	3/31/2014		0	1	
Transition Coordinator	15 (Palm Beach)	Aquanett Bostick	2/3/2014		0	1	
Transportation Worker	17 (Broward)	Vacant		8/3/15	0	1	Covered by TCs and HBI
Transportation Worker	19 (Indian River, Martin, Okeechobee, St. Lucie)	Michael Thomas	9/15/14	7/17/2014	61	1	Hired-Started 9/15
Transportation Worker	15 (Palm Beach)	Leroy Powell	4/1/2014		0	0.5	
Transportation Worker	20 (Charlotte, Collier, Glades, Hendry, Lee)	Janet Dinsmore	5/4/15			1	Hired
Transportation Worker	11 (Miami-Dade)	Tashonda Kirkland	7/24/15		0	1	Hired
Transportation Worker	11 (Miami Dade) (PT)	VACANT		2/23/2015	87		Cleared to start 8/3/15
Transportation Worker	15 (Palm Beach)	Shanea Bracy	1/26/15	6/12/2014	209	0.5	Started 1/26/15
			0/4/0040			_	

## Partner Staff Vacancies, As of August 31, 2015

Budgeted Position	Circuits	Name	Date of Hire	Date of Vacancy	# of Days Vacant	Status	Comments
HBI Program Manager	Circuits 15 and 17	Guido Torres	4/3/15		0	1	
H&M Program Manager	Circuits 11, 17, 19, and 20	Mack Thomas	8/1/2013		0	0.5	
HBI Career Services Coordinator	15 (Palm Beach)	Amanda Govero		2/9/15	35	1	Hired
HBI Career Services Coordinator	17 (Broward)	Vacant		4/3/15	23	1	
HBI Mentoring Coordinator	ALL	Melissa Geiwitz	3/12/2014		0	0.5	
H&M Career Services Coordinator	17 (Broward)	Yolanda Rucker	10/7/2013		0	1	
H&M Career Services Coordinator	19 (Indian River, Martin, Okeechobee, St. Lucie)	Jacqueline Rhaheed	12/3/2012		0	1	
H&M Career Services Coordinator	11 (Miami-Dade)	Tracy Harris	10/14/2013		0	1	
H&M Career Services Coordinator	11 (Miami-Dade)	Paula Ramirez	10/21/2013			1	
H&M Career Services Coordinator	20 (Charlotte, Collier, Glades, Hendry, Lee)	Rene Vanpoelvoorde					
ECKERD Education Coordinator	ALL	Frank mMizell			0	0.5	
ECKERD GED Instructor	20 (Charlotte, Collier, Glades, Hendry, Lee)	Karen Maxwell	7/29/15	4/14/15	0	0.5	Hired
ECKERD GED Instructor	19 (Indian River, Martin, Okeechobee, St. Lucie)			8/11/2014	66	1	Vacant
ECKERD GED Instructor	11 (Miami-Dade)	James Boynton	3/2/2015	2/9/15	0	1	Hired
ECKERD GED Instructor	17 (Broward), 19 (Indian River, Martin, Okeechobee, St. Lucie)	Claire Nomura	10/21/2013		0	1	
ECKERD GED Instructor	15 (Palm Beach)	Ketnise Dulcio	Date?	11/28/14	18	0.5	Hired
HBI Vocational Instructor	17 (Broward)	Ronnie Sills	9/9/2013		0	1	